

800 SERIES CHAR BROILER

RBA36L - Gas

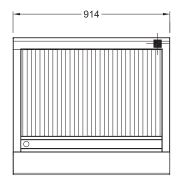
- Heavy duty cast iron reversible grates provide greater control when cooking and energy efficiency
- Heavy duty fully welded steel body ensures rigidity and durability
- Stainless steel fascia and sides, spill zone and drip tray for ease of cleaning
- Pilot light standard maximising operating and energy efficiency
- Option of drop on griddle plate provides greater flexibility when cooking

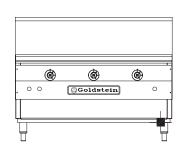
Other options

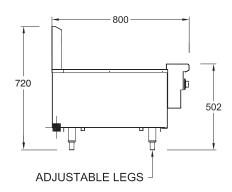
Stand or bench mounted

Without splash back

Drop-on griddles 230, 270 or 410mm wide







RBA36L

SPECIFICATION

Dimensions (WxDxH)	914 x 800 x 720 mm
Grill size (WxD)	813 x 520 mm
Gas connection	3/4" BSP

- 3/4" BSP Gas Connection

Rating	III Mj
Weight	130 kg
Packed	0.5 m ³

Australia's premier food service equipment manufacturer











