


Two Glass Swing Door SlimLine

Range: BackBar SKOPE ID: SL002

Dimensions: 1580 mm (W) × 590 mm (D) × 830 mm (H)*

Capacity: 290 L

* Height with castors is adjustable from 820 to 835.





A glass door under-counter bar fridge designed to merchandise ready-to-serve cold beverages in bars, restaurants, clubs, pubs, and cafés. Engineered to serve cold drinks at 1°C to 4°C (or adjustable up to 15°C) in ambient environments of up to 40°C. Made from powder-coated, galvanised steel with colour options, it can also be upgraded to full stainless-steel construction. The 'frameless' glass doors provide maximum product viewing and are designed for condensation protection in most environments via the double-glazed, argon-filled low-e insulated panels and heated fascia. For high humidity tropical environments heated glass versions are available. The doors and cabinet are fitted with built-in retractable tabs to enable locking via padlock. The built-in LED lights provide optimum merchandising and can be dimmed or timed to turn on and off via a free smartphone app. The fridge uses R290 natural refrigerant for ultra-low energy consumption, low heat discharge and low noise output and can be provided in remote versions. The side-mounted fully removable refrigeration cartridge (with left and right options) is front-breathing and can be removed in line with best practice for safe servicing of flammable refrigerants. The fridge includes a controller that connects to a free app to enable the user to set temperatures and alerts, monitor temperatures and energy, and more. The fridge is certified to all Australian and New Zealand refrigeration and electrical safety standards.







Natural Refrigerant



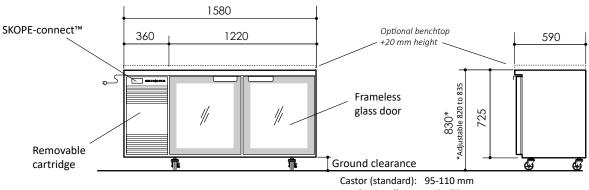


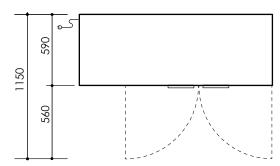




skope.com







Castor (standard): 95-110 mm Leg (optional): 145-175 mm Plinth (optional): 0 mm

Cabinet

Туре	SlimLine		
Finish	Powdercoat galvanised steel or stainless steel		
Insulation	Туре	PU foam	
	Thickness (mm)	50	
	Blowing Agent	Cyclo-iso pent	ane (C5H10/C5H12)
Doors	Type	Glass swing door (double glazed, low e, argon filled)	
	Opening Size	Height (mm)	538
		Width (mm)	511
Chaluina	Four adjustable height plastic-coated wire shelves		
Shelving	$4 \times$ inner shelf (547W \times 440D)		
Lighting*	1 x 16W dimmable cool white (5500-6500K) LED strip on cabinet ceiling		

Dimensions[†]

	External	Internal	Packed
Width (mm)	1580	1120	TBC
Depth (mm)	590	475	TBC
Height (mm)	830 (std. castors) 725 (plinth mount)	545	TBC
Weight (kg)	166		TBC
Capacity (L)	290		
Footprint (m ²)	0.93		

Ventilation (mm) Top Not required

Product Loading				
Facing	330 ml can	32	600 ml bottle	28
Loading	330 ml can	192	600 ml bottle	168

Not required

Sides

Performance

Product Temperature Range (°C)	1 to 4 (adjustable* from 0 to 15)	
Maximum Ambient Temperature (°C)	40	
Sound Lovel (dP(A))	Standard	< 66
Sound Level (dB(A))	Hush Mode*	< 62

Greenhouse and Energy Minimum Standards (GEMS)

Star Rating	9
Product Temperature Class	M1 (-1 to 5°C)
Total Energy Consumption	1.87 kWh/24 h
Annual Running Costs	\$205 (@ \$0.30/kWh)

Electrical

Supply	220-240 volts a.c., 50 Hz, single phase supply
Cord	1.9 m power cord with 3-pin, 10 amp plug
Current draw (A)	2.6

Refrigeration

nemgeration		
Controller	SCS Connect (SKOPE-connect™ compatible)	
System Type	Removable cartridge	
Cartridge Weight (kg)	24	
Refrigerant/Charge	R290/81 g	
Nominal Capacity (W)	650	
Heat Rejection (W)	Average 80 Peak 100	
Defrost Type	Automatic, off-cycle	
Drainage	No plumbing required	



SL.2.GSW on the SKOPE website





Not required

Rear

^{*} Accessible via the free SKOPE-connect $^{\text{\tiny TM}}$ app.

[†] Allow for dimensional tolerances when installing the cabinet(s).