

Self-Contained Ice Cube Maker

SKOPE ID: GALA NG110 A R290

Dimensions: 715mm (W) x 700mm (D) x 1044mm (H) | 1149 - 1199mm (H w/ adjustable legs)

Ice Production: 114kg per 24h (Air temperature 21°C, Water temperature 15°C)

Storage Capacity: 60kg





Description

Self-contained ice maker producing gourmet-shaped, crystal-clear ice cubes, production 114kg/24 hours with reduced water usage and electricity. Virtually zero impact on the environment with R290 natural refrigerant. The ice maker is designed to complement high-end Scotch and Whiskey, as well as being perfect for cafés, as the gourmet ice cube is slow to melt reducing the impact on flavour. New electronic control enhances the performance and adapts to extreme climates, rated to 43 degrees Celsius. ITV patented Anti Scale Spray System works to avoid Limescale deposits and reduces vibrations. New Smart Front Ventilation System (SVFS) allows the self-contained units to be built in, new units also have an easy-to-access automatic cleaning switch at the front of the unit which disconnects the cooling cycle while circulating water and chemicals to clean the unit. The never-stop motor pump from ITV is designed without seals to prevent deterioration in hard water regions, and the units have a built-in lined storage bin which holds up to 6okg of ice. The unit can be ordered with an internal drain pump or without. Self-contained units come with standard adjustable legs, and optional lockable castors 62mm high or 10mm levelling feet are available at an additional cost. Filter systems need to be installed with the ice machine to protect the 2-year parts and Labour warranty. Best suited to: Restaurants / Cafes, Clubs / Pubs / Bars, Hospitality / Venues, Accommodation.

Supplied Accessories



Water Inlet



Drain Hose



Water Inlet Filter Gasket



Medium Scoop



Adjustable Height Legs



Backflow Prevention Device





Natural Refrigerant



A Watermark approved* water filter, suitable for the water type at the place of installation must be used. SKOPE can provide a water filter that protects the Ice Maker, and ensures proper function and high quality ice production. Service or repair due to absence of a suitable water filter will not be covered by SKOPE warranty. Contact SKOPE for more information.

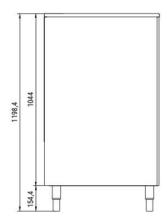
*Watermark approval is only applicable to Australian installations. Elsewhere, a suitable water filter must be used








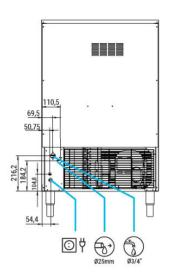
LEFT SIDE VIEW



FRONTAL VIEW



REAR VIEW



Cabinet

Туре	GALA
Finish	AISI 304 Stainless Steel
Modular/Self Contained	Self Contained

Dimensions

	External	Packed
Height (mm)	1,044	1,170
Width (mm)	715	790
Depth (mm)	700	765
Footprint (m ³)	0.71	

Weight

	Machine	Packed	
Gross (kg)	81	102	

Performance & Operating Conditions

Max. Operating Temp.	43
Air Temperature	10°C - 43°C
Water Temperature	5°C - 38°C
Recommended Water Pressure	1 bar / 6 bar
Litres of Water p/h	14.1
100kg Kwh	14.2
Fuse	16 - note this unit requires a 10Amp plug
Heat Rejection (W)	1,747

Type

System Type	Spray System		
Refrigerant	R290 Natural Refrigerant		

Ice Specifications

Dimensions (mm)	39mm circumference x 35mm height
Ice cubes per cycle	60
Ice cube storage capacity (kg)	60

Ice Production per 24 hour cycle (kg)

Water temperature

		10°C	15°C	21°C	30°C
ıture	10°C	116	113	104	100
Air temperature	21°C	114	114	103	95
Air te	32°C	100	96	91	85
	43°C	87	82	78	75



Optional Accessories

Water Filter	Water Filter Kit for Self-Contained (Part No. SXX11695)
Water Filter	Replacement Cartridge (Part No. SXX11696)
Drain Pump	Drain Pump PRO SA92 (Part No. SXX11725-P)
Castor Set	Set of 4 castors (Part No. ITV-31703)
Levelling Feet	Set of 4 10mm Levelling Feet (Part No. ITV-33007)









GALA NG110 A R290 on the SKOPE website



