



Direct Gas Fired Countertop Conveyor Oven





Principle

Middleby Marshall PS Series conveyor ovens bake both faster and at a lower temperature than other ovens. Vertical columns of hot air move heat aerodynamically instead of using high temperatures. The streams of hot air remove the boundary layers of cool heavy air which tend to insulate the product. All Middleby ovens are designed to cook a multitude of products including pizza, seafood, sandwiches, bagels, ethnic foods and more.

General Information

The PS520 conveyor oven is ideally suited for Kiosk and express-style locations where smaller ovens are required.

Standard Features

- Patented EMS Energy Management System* reduces gas consumption and increases cooking efficiency
- 20" (508mm) long cooking chamber with 18"(457.2mm) belt
- 42"(1066.8mm) long, 37-1/2"(953mm) deep, and 21-3/4"(552.4mm) high overall dimensions
- Furnished with 4"(101.6mm) legs
- · Stackable up to three high.
- · Microprocessor-controlled bake time/conveyor speed
- · Stainless steel front, sides, top and interior
- · Reversible conveyor direction
- 12"(304.8mm Extension Tray

Optional Features

- 6"(152.4mm) Extension Tray
- · Stand with casters
- · Extended warranty available

Conserves Energy

Unit incorporates a patented Energy Management System - EMS. Middleby ovens provide very efficient heat transfer to product. Energy is conserved as air is recycled from heater to product, with minimum loss. Oven is cool to the touch.

Cleanability

PS520 Ovens are designed for easy cleaning. Removable parts include: crumb pans, end panels, air fingers, exit tray, and a removable conveyor belt assembly.

Easily Services

Control compartment is designed for quick and easy access.

Warrantv

All PS520 models have a one year parts and labor warranty.

Ventilation

Use of a ventilation hood is required.







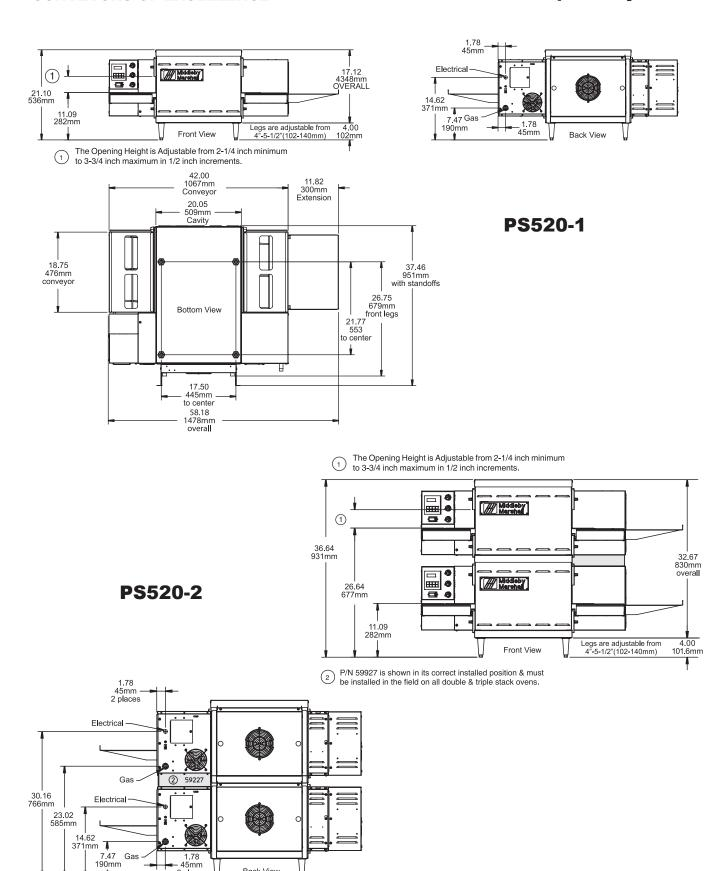




1.78

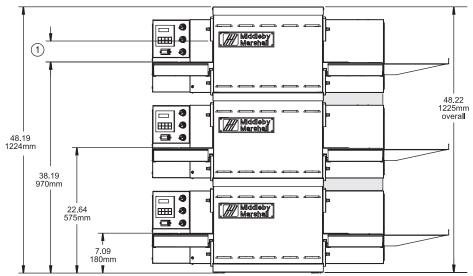
Back View

PS520 Series Direct Gas Fired Counter Top Conveyor Oven

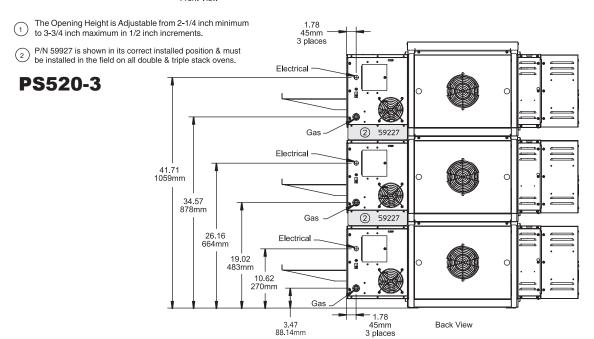




PS520 Series Direct Gas Fired Counter Top Conveyor Oven

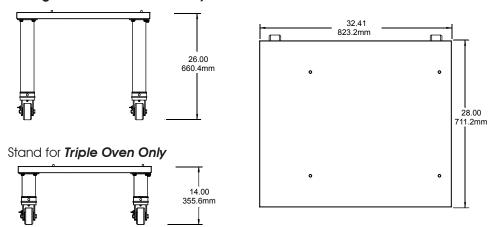


Front View



Optional cart available for all PS520 Series Models

Stand for Single and Double Oven Only





PS520 Series Direct Gas Fired Counter Top Conveyor Oven

RECOMMENDED MINIMUM CLEARANCES

Rear of Oven to Wall	Control end of conveyor to wall	Non-control end of conveyor to wall
0"	0"	0"

	GENERAL SPECIFICATIONS Overall Length Maximum Bake										
	Heating Zone	Baking Area	Belt Length	Belt Width	(12" exit tray installed)	Height	Depth	Operating Temp	Time Range	Ship Wt	Ship Cube
PS520-1	20" 508mm	2.5 sq ft 0.23 sq m	42" 1066 mm	18" 457mm	58.18" 1478mm	21.10" 536mm	37.46" 951mm	550°F 288°C	1-10 min	325 lbs 147.42kg	22.1 ft3 0.62m3
PS520-2	40" 1016mm	5.0 sq ft 0.46 sq m	42" 1066 mm	18" 457mm	58.18" 1478mm	36.64" 931mm	37.46" 951mm	550°F 288°C	1-10 min	650 lbs 294.48 kg	44.2 ft3 1.24m3
PS520-3	60" 1524mm	7.5 sq ft 0.69 sq m	42" 1066 mm	18" 457mm	58.18" 1478mm	48.19" 1224mm	37.46" 951mm	550°F 288°C	1-10 min	975 lbs 442.25 kg	66.3 1.86m3

ELECTRICAL SPECIFICATIONS

Version	Voltage	Phase	Freq	Current Draw	Supply	Breakers
Domestic and std. export	208/240v	1	50/60 hz	1.5 Amp	2 pole, 3 wire	As per local codes

^{*} The current draw rating shown above are maximum values for normal operation, amperage draw will be less than the listed value.

Each oven includes a 6 ft cord with NEMA# L6-20P plug. Customer to provide NEMA# L6-20R receptical.

GAS SUPPLY SPECIFICATIONS

Version	Gas Type	Supply (inlet) Pressure	Regulated Pressure	Rated Heat Input
Domestic & std export	Natural Gas	6-12" W.C. (14.9-29.9mbar) *	3.5" W.C. (8.72mbar)	40,000 BTU
Domestic & std export	Propane Gas	11-14"W.C. (27.4-34.9mbar) *	7" W.C. (17.44mbar)	40,000 BTU

^{*} The required gas supply pressures of other locations are dependent on the local gas type and on all applicable local codes.

Minimum Gas Pipe Sizes:

- * Natural Gas 1 1/2" (31.8 mm) main supply line. One 3/4" (19mm) NPT branch per oven cavity with individual full-flow shutoff valve.
- * Propane Gas 1 1/2" (31.8 mm) main supply line. One 3/4" (19mm) NPT branch per oven cavity with individual full-flow shutoff valve

Each oven includes (1) 3/4"(19mm)NPT x 36"(914mm) flexible, vinyl coated stainless steel braided gas hose.



ALL SPECIFICATIONS SUBJECT TO CHANGE WITHOUT NOTICE.

© 2013 Middleby Marshall, Inc.
Middleby Marshall, in accord with its policy to continually improve its products, reserves the right to change materials or specifications without notice. Such revisions do not entitle the buyer to corresponding changes, improvements, additions, or replacements for previously purchased equipment.

